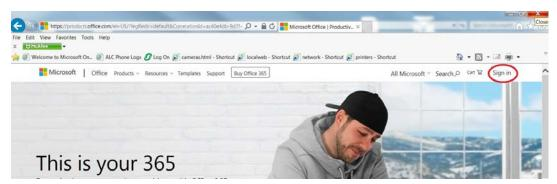
Using WEBMAIL to check Alice Lloyd College Email

From any location, you can use Internet Explorer to access your ALC email.

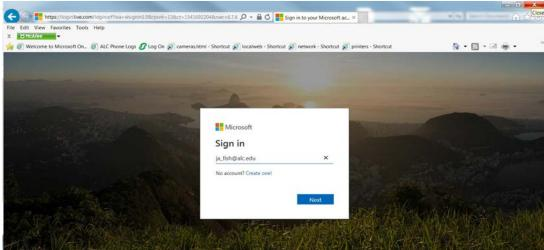
1. Open Internet Explorer and go to www.alc.edu and choose webmail at the top.



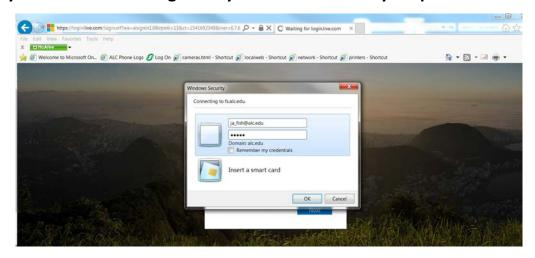
2. From the Microsoft page, choose sign in at the top right.



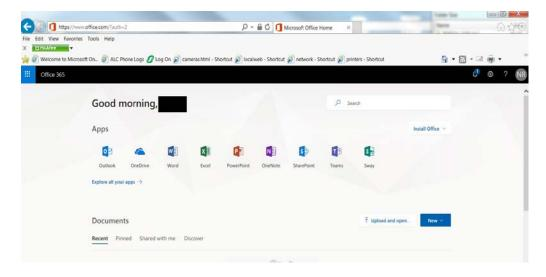
3. Enter your email address as your username. If you are a student, it will be @alccelloyd.edu and if your faculty/staff it will be @alc.edu



4. Enter your email address again as your username and your password.



5. Choose Outlook



From there you will find your inbox/sent items folder to the left, and the ability to send a new email at the top.

- 1. As mentioned, use Internet Explorer for compatibility issues.
- 2. Student email address will be in the form of ja_fish@alicelloyd.edu (first initial middle initial _ lastname where the name is Joe Alan Fish) and faculty/staff will in the form of joefish@alc.edu (firstnamelastname where the name is Joe Fish).